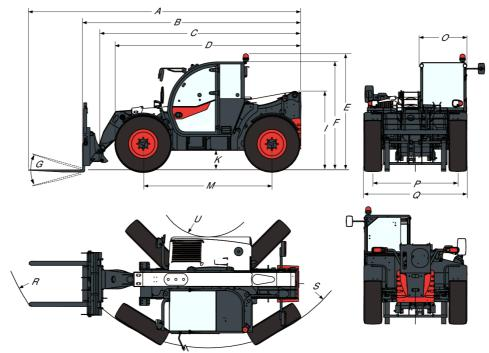


Telescopics
Specifications

Dimensions

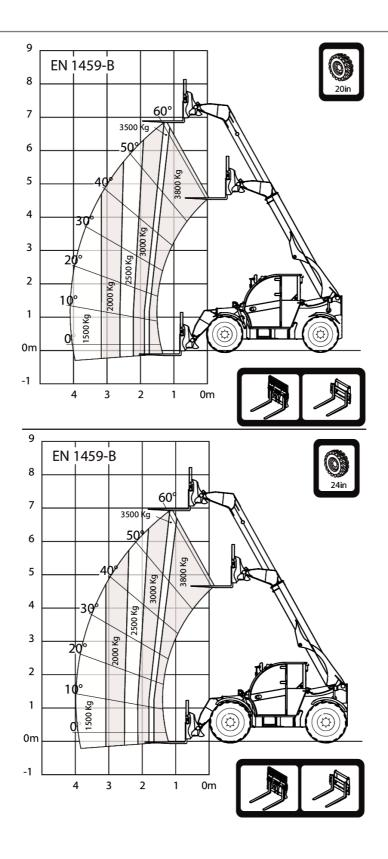


**(
(A) Overall length (to forks tip)	6074.0 mm
(B) Overall length (to forks face)	4869.0 mm
(C) Overall length (to headstock pin)	4763.0 mm
(D) Overall length (to front tyres / Stabilizers (when equipped)	4058.0 mm
(D*) Overall length (to front tyres 24" / Stabilizers (when equipped)	4145.0 mm
(E) Overall height (with rotating beacon)	2503.0 mm
(E*) Overall height with 24" tyres (with rotating beacon)	2587.0 mm
(F) Overall height (with roof wiper)	2373.0 mm
(F*) Overall height with 24" tyres (with roof wiper)	2457.0 mm
(I) Height back of the machine	1668.0 mm
(I*) Height back of the machine with 24" tyres	1752.0 mm
(K) Ground clearance	346.0 mm
(K*) Ground clearance with 24" tyres	430.0 mm
(L) Length - Front axle to forks face	1356.0 mm
(M) Wheelbase	2870.0 mm
(N) Length - Rear axle to machine rear	643.0 mm
(O) Operator cab outside width	1013.0 mm
(P) Track width	1895.0 mm
(Q) Width over standard tyres	2300.0 mm
(S) External turning radius (at tyres)	3714.0 mm
(S*) External turning radius with 24" tyres (at tyres)	3714.0 mm
(U) Internal turning radius (cab)	1092.0 mm
(U*) Internal turning radius with 24" tyres (cab)	1092.0 mm
(R) External turning radius (with forks spaced 1040 mm ext.)	4925.0 mm
(R*) External turning radius with 24" tyres (with forks spaced 1040 mm ext	.) 4925.0 mm
(G) Carriage rotation angle	135.0°



Telescopics
Specifications

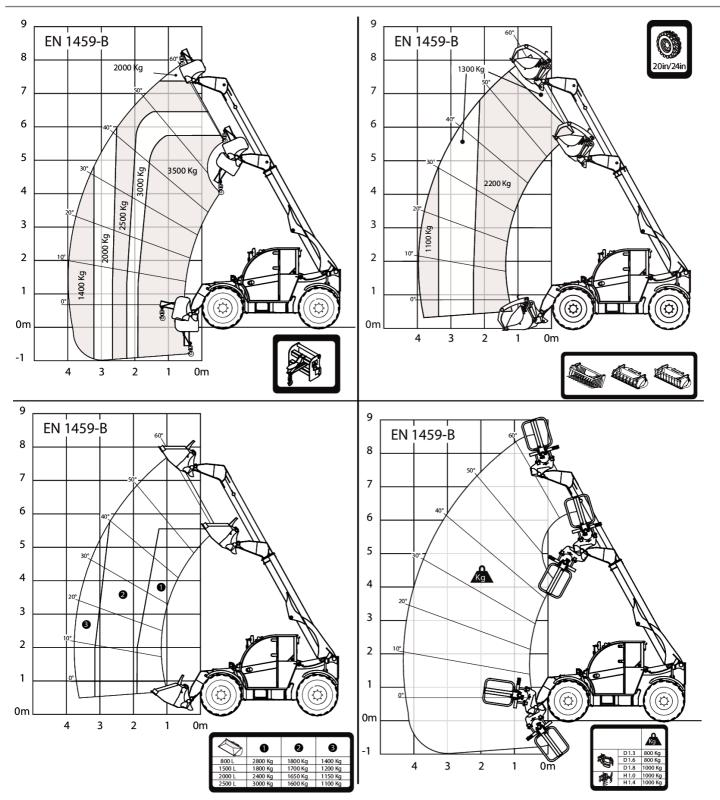
Load Charts





Telescopics
Specifications

Load Charts





Telescopics Specifications

=								
Р	Δ	rt.	\cap	rm	2	n	0	

Tilt Breakout force	6200 daN
Drawbar pull (20" tyres)	8000 daN
Drawbar pull (24" tyres)	7000 daN
Max. gradeability (20" tyres)	33.0°
Max. gradeability (24" tyres)	33.0°
Max. gradeability with rated load (20" tyres)	33.0°
Max. gradeability with rated load (24" tyres)	33.0°
Rated capacity	3500 kg
Capacity (at max. height on tyres)	3500 kg
Capacity at max. reach (20" tyres)	1500 kg
Capacity at max. reach (24" tyres)	1500 kg
Lifting height (20" tyres)	6889.0 mm
Lifting height (24" tyres)	6973.0 mm
Max. reach (20" tyres)	4002.0 mm
Max. reach (24" tyres)	3915.0 mm
Reach at max height on tyres (20" tyres)	1036.0 mm
Reach at max height on tyres (24" tyres)	1123.0 mm
Cycle times	
Boom raising	8.0 s
Boom lowering	6.0 s
Boom extension	7.1 s

Boom raising	8.0 s
Boom lowering	6.0 s
Boom extension	7.1 s
Boom retraction	6.5 s
Crowding	3.0 s
Dumping	2.7 s

Weights

Unladen weight (20" tyres)	7075 kg
Unladen operating Weight (20" tyres)	7275 kg
Unlade operating Weight on front axle (20" tyres)	2995 kg
Unladen operating Weight on rear axle (20" tyres)	4280 kg
Unladen weight (24" tyres)	7215 kg
Unladen operating Weight (24" tyres)	7415 kg
Unlade operating Weight on front axle (24" tyres)	3065 kg
Unladen operating Weight on rear axle (24" tyres)	4350 kg
Max ground Pressure on tyres-hard soil	11.0

Engine

Make / Model	Bobcat D34
Fuel	DIESEL
Cooling	COOLANT
Rated power (ISO 14396)	74.0 kW
Rated speed	2400.0 RPM
Maximum torque at 1400 rpm	430.0 Nm
Number of cylinders	4.0
Displacement	3.41 L
Bore	98.0 mm
Stroke	113.0 mm
Lubrication	Gear pump pres

Gear pump pressure



Telescopics Specifications

Crankshaft Ventilation	Close breathing
Crankshall vehillation	Close preathing

Dry replaceable cartridge with safety element Air filter

Ignition Diesel compression

Electrical

140 A Alternator Battery 110.0 Starter 2.7 kW

Hydraulic System

Gear pump with LS valve Pump type

100.00 L/min Pump capacity Relief valve pressure setting 250.00 bar

Open center with flow sharing & flow compensators Control valve type

> technology Full flow filtration 150.00 L/min

Hydraulic filter specs Auxiliary flow front Auxiliary flow rear 150.00 L/min

Drive system

Transmission Hydrostatic with electronic regulation Main Drive Hydrostatic motor + 2 speed gearbox

Traction

Standard Tyres 405/70-20 16PR TM R4 Low range - turtle mode (24" / 20") 6/5 Low range - rabbit mode (24" / 20") 11 / 10 16 / 14 High range - turtle mode (24" / 20") 30 / 26 High range - rabbit mode (24" / 20") Low range - turtle mode (24" / 20") - (Option high speed) 6/5 Low range - rabbit mode (24" / 20") - (Option high speed) 12 / 10 High range - turtle mode (24" / 20") - (Option high speed) 18 / 16 High range - rabbit mode (24" / 20") - (Option high speed) 40 / 35

Optional Tyres

405/70-20 16PR TM R4
MICHELIN 400/80-24 162A8 IND TL POWER CL
400/80-24 / 20PR TM R4
MICHELIN 460/70R24 159A8/159B XMCL IND TL
MICHELIN 500/70R24 164A8/164B IND TL XMCL
NOKIAN 460/65R24 156A8/151D TRI STEEL TL
DUNLOP 405/70R24 168A2 152J MPT SPT9
DUNLOP 405/70R20 168A2 152J MPT SPT9
ALLIANCE 460/70-R24 159A8
-
SOLIDEAL 400/80-24 /20PR TMR4
MICHELIN BIBLOAD 460/70R24 159A8/159B



Telescopics
Specifications

В	r	a	k	e	S
---	---	---	---	---	---

Engine Braking Hydrostatic
Parking and Emergency brake Passive brake
Service Brake Oil immersed discs

Steering

Steering Pump Priority valve on control valve

Steering Mode 2 wheel steering / 4 wheel steering / Crab-steering

Fluid Capacities

Axles front/rear 9.1/9.1 1.80 L Gear box Cooling system with heater 14.50 L Engine oil with filter 12.60 L Fuel tank 138.00 L Adblue ® tank 28.80 L Hydraulic tank 59.00 L Hydraulic system 105.00 L

Fluid Specifications

Coolant Ethylen Glycol Mix 50:73

Engine Oil "ACEA E7/9 API CJ-4 or above Viscosity: -30 to 40 °C :

SAE 0W30 -20 to 40°C : SAE 5W30 -15 to 40°C : SAE

10W30"

Fuel "Diesel fuel low Sulphur - EN 590 : 2013 -ASTM D975C-15

Grade 1D or 2D S15"

Brake Fluid None. Brakes use hydraulic system pressure

Hydraulic Fluid MS68

Transmission Oil ELF SF3 / TOTAL DYNATRANS FR

Grease for hinges and boom gliders TOTAL MULTIS EP2

Controls

Engine Electronic engine speed governor
Starting Key-type starter switch and shutdown.
Front auxiliary Variable thumbwheel on joystick

Boom raising / lowering Joystick electronic

Boom exension /retraction Variable thumbwheel on joystick

Service brake Pedal-activated wet multi-disk on front axle Secondary brake Passive brake

Parking brake Passive brake

Steering Proportional hydraulic steering via a conventional steering

wheel

Speed range and Forward/reverse drive Switch for hydrostatic motor and switch on joystick or lever

for FNR

Steering modes Button and screen for selection

Auxiliary pressure release Bobcat Coupler
Eco mode Eco mode switch
SHS mode SHS mode switch



Telescopics
Specifications

Instruments

Instruments

- Gauges
 - Engine RPM
 - Total operating hours
 - Job hours
 - Boom angle
 - Vehicle speed
 - Fuel gauge
 - Engine coolant temperature gauge
- Indicators
 - Front and rear wheel alignment status on screen
 - Headlight full beam
 - · Headlight low beam
 - Position lights
 - Left and right turn
 - Trailer turn
 - Parking brake
 - · Longitudinal stability level
 - Windscreen wipers
 - Work lights
 - Flashing warning light
 - Hazard warning lights
 - · Gear Speed choice
 - · Hydraulic function lock
 - · Rear fog lights
 - Heater fan
 - Hydraulic fluid over-temperature
 - · Engine coolant over-temperature
 - · Low oil pressure
 - Battery not charging
 - Longitudinal stability alarm

Serviceability

Serviceability

- · Access through the side engine cover and access panel:
 - Air cleaner
 - Fuel filter
 - Engine oil filter
 - Engine oil dipstick
 - Starter
 - Alternator
- · Access within the cab:
 - Glass washer fluid
 - Fuses, diodes and relays
 - ISL control box



Telescopics
Specifications

Environmental

Operator noise level (LpA) (EN 12053) 73 dB(A) Sound pressure level at the operator station 2014 /1322 75 dB(A) Annexe XIII - 40kmh : doors closed (doors opened) (LpA)

Level of acoustic power (LwA) 106 dB(A) Whole body vibration (EN 13059) 1.40 ms⁻²